# **QSI Hipres**®HP1000/HP1100



- SILICON-ON-SAPPHIRE SENSOR TECHNOLOGY
- PRESSURE RANGES 0-400bar TO 0-4000bar
- OUTPUTS AVAILABLE 0-100mV, 0-5Vdc, 0-10Vdc or 4-20mA
- ACCURACY 0.25% NLHR
- OPTIONAL ATEX APRROVED VERSION (4-20mA ONLY)
- INDUSTRY STANDARD HIGH PRESSURE FITTING
- ALL TITANIUM WETTED PARTS
- HIGH OPERATING TEMPERATURE

The HP1000 series extends the Silicon-on-Sapphire pressure sensor technology into very high pressure applications, with operating ranges up to 4000bar and still maintaining an extremely high performance level.

The unique Silicon-on-Sapphire sensor technology provides outstanding performance and gives excellent stability over a wide temperature range. The wetted parts and pressure diaphragm are machined from a single piece of titanium alloy meaning no weld joints and therefore high pressure integrity and overload capability. All titanium pressure port offers unbeatable corrosion resistance. With a design to meet demanding environments, this transducer will consistently maintain accurate performance while sustaining high durability. Using the industry standard autoclave process connection enables safe and reliable sealing to such high pressures. Available in pressure ranges from 0-400bar to 0-4000bar and with electrical outputs of 0-100mV, 0-5Vdc, 0-10Vdc and 4-20mA. Applications include aerospace, laboratory and test, oil and gas monitoring equipment and general industrial.

An optional ATEX certified version of this product is available approved for explosion protection for flammable gases (zone 0), dusts (zone 20) and mining areas (group I MI).











# **PRESSURE RANGES**

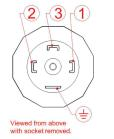
 $\boldsymbol{0}$  to 400bar through to  $\boldsymbol{0}$  to 4000bar, see table below for list of all standard pressure ranges.

Range (bar)	Order Code	Range (bar)	Order Code
0-400	0400	0-2000	2000
0-600	0600	0-2500*	2500
0-700	0700	0-3000*	3000
0-1000	1000	0-4000*	4000
0-1500	1500	*HP1100 ran	ges

#### DIMENSIONS (in mm)

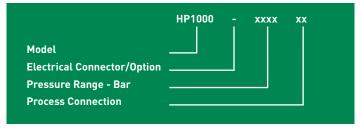






<b>ELECTRICAL CONNECTION (Vd</b>						
Pin No.	4 wire	3 wire				
	-supply	common				
2	+supply	+supply				
3	+output	+output				
	-output	to case				

# **ORDERING INFORMATION**



OUTPUT	Model to 2000 bar	Model above 2000bar
0-100mV	HP1000	HP1100
0-5Vdc	HP1001	HP1101
0-10Vdc	HP1002	HP1102
4-20mA	HP1003	HP1103

# **ELECTRICAL CONNECTION/OPTION**

DIN 43650 plug and socket

Cable outlet 1 metre screened

ATEX certified with DIN43650 plug and socket

# PROCESS CONNECTION

Autoclave F-250-C female

# **EXAMPLE**

Output signal 4-20mA ATEX certified with DIN43650 plug and socket Pressure range 0-4000barg Autoclave F-250-C female

# Correct Part Number

For options not listed contact sales team

# Order Code

-A EX

# Order Code

DE

# Order Code

HP1103 EX 4000 AB

# HP1103EX4000DE

# **SPECIFICATION**

#### PRESSURE REFERENCE

Gauge

#### **OVERPRESSURE**

Pressure can exceed rated range by the multiple shown below with no damage or change in calibration above ±0.5%FS.
1.5x for ranges 0-1500bar to 0-3000bar
1.25x 4000bar

#### **OUTPUT SIGNAL**

4-20 mA (2 wire configuration) as standard.
Optional outputs available are;
0-5Vdc (3 or 4 wire)
0-10Vdc (3 or 4 wire)
0-100mV (4 wire)

#### **ZERO OFFSET AND SPAN TOLERANCE**

±0.08mA

±5%FS adjustment with easy access trimming Potentiometers on amplified version only

#### **INSTALLATION TORQUE**

35Nm maximum. This will cause a zero shift less than  $1\%\ FS$ 

#### SUPPLY VOLTAGE

Measured across supply connector plug 10Vdc for 0-100mV version 13-30Vdc for 0-5Vdc and 0-10Vdc versions 10-36Vdc for 4-20mA version

#### PROTECTION OF SUPPLY VOLTAGE

Protected against supply voltage reversal up to 50Vdc (amplified versions)

#### LOAD DRIVING CAPABILITY (4-20mA version only)

Calculate maximum load Rs=(Ub-10V)/20mA e.g. with supply voltage load of 36vdc, maximum load is 1300ohms.

# **ACCURACY (NON LINEARITY, HYSTERESIS & REPEATABILITY)**

±0.25% FS Typical max. Best fit straight line.

# PRESSURE MEDIA

All fluids compatible with titanium alloy.

# **OPERATING TEMPERATURE RANGE**

Ambient: -40°C to +85° Media: -50°C to +125°C Storage: +5°C to +40°C

# TEMPERATURE EFFECTS

 $\pm 1.5\%FS$  total error band for -20°C to +70°C Typical thermal zero and span coefficients  $\pm 0.02\%FS/^{\circ}C$ 

# ATEX APPROVAL (4-20mA version only)

Ex II 1 G Ex ia IIC T4 Ga (zone 0) Ex II 1 D Ex ia IIIC T135°C Da (zone 20) EX I M 1 Ex ia I Ma (group I M1)

# ATEX SAFETY VALUES

Ui = 28V Ii = 119mA Pi = 0.65W Li = 0.1 Ci = 74nF Temperature range = -20°C to +70°C Max. cable length = 45m

# INSULATION RESISTANCE

100Mohm @50Vdc all electrical connection to case

# PRESSURE CONNECTION

F250-C Autoclave fitting. Thread type 9/16-18UNF-2B (female)

# **ELECTRICAL CONNECTION**

Mating socket with screw terminal connections to DIN 43650, rated IP65.

**DISCLAIMER:** ESI Technology Ltd operates a policy of continuous product development. We reserve the right to change specification without prior notice. All products manufactured by ESI Technology Ltd are calibrated using precision calibration equipment with traceability to international standards.

