

Miniature Components and Systems

Thomson performance, precision and reliability — in miniature form





Thomson - Your Single Source for Miniature Machine Components Engineered to Work Together

Thomson produces the widest selection of miniature linear components that are engineered to work together. This equates to faster design times, less installation problems, and higher performance and reliability.

The Thomson family of miniature products provide linear thrust and guidance motion control in the smallest packages available. They all benefit from Thomson's long experience in motion control engineering and have all the advantages and features offered for standard size products.



The Thomson Advantage

Smaller components enable designers to reduce the size and weight of their end product, resulting in products that are smaller, lighter and less expensive to produce. A smaller product will also reduce packaging and transportation cost, while lessening the overall environmental impact of the equipment. Choosing Thomson as your supplier brings some additional advantages as well.

TI	homson Advantages	
A	dvantage	Benefits
	idest variety of miniature linear products on the arket	Expedited design timeSingle source of engineering supportConsolidated supply base
Pro	oducts designed to work together	 Online sizing and selection tools for easy design Fewer installation problems Higher-performance equipment
Ea	sy customization	Custom sizes, finishes, materials and moreOptimized cost, size and performance
Ge	enuine Thomson quality	Fewer defects and field failuresLower overall cost of ownership
GI	obal company	 Sales and support around the globe Safe partner with proven track record Knowledge about local standards and preferences





Thomson is a global leader in lead screw technology. Our broad offering, high quality and ability to customize set us apart.

Miniature Linear Motion Systems



Thomson was the first company in the world to present a linear motion system. Today we offer a large range of different models, including miniature sizes.

Miniature Metric Linear Bearings



Compact and cost competitive, these bearings can help bring high-performance linear guidance to miniature equipment.

Customization



Thomson offers customized solutions for all of our products — from a minor adjustment to a completely new design. See page 14 or contact us for more information.



Miniature Components and Systems Overview

Linear Motion Miniature Products Overview*							
Product Image	Product Group	Product Line Name (Product Suffix)	See Page	Basic Specifications			
	Lead Screws	Thomson BSA Lead Screw and MTS Flange Mount Supernut (MTS)	8	6 – 20 mm 3/16 – 3/4 in.			
		Thomson BSA Lead Screw and AFT Anti-Backlash Supernut (AFT)	8	10 mm 3/8 – 1/2 in.			
		Thomson BSA Lead Screw and XC Anti-Backlash Supernut (XC)	8	6 – 24 mm 3/16 – 1 in.			
	Ball Screws	Miniature Metric Rolled - Flanged Miniature Metric Rolled - Threaded Miniature Metric Rolled - Cylindrical	9	10— 12 mm			
	Linear Bearings	60 Case [®] Linear Race Shafting and Miniature Instrument Bearing (INST)	10	1/8 – 1/4 in.			
		60 Case [®] Linear Race Shafting and Miniature Metric Bearing (MM)	10	3 – 12 mm			
		60 Case [®] Linear Race Shafting and Super Ball Bushing Bearing (SP)	10	12 — 40 mm 1/2 — 1-1/2 in.			
• • • • •	Profile Rail Guides	Microguide™ (TSR)	11	5 — 15 mm			
	Glide Screws	Glide Screw™ (GS)	12	4 – 10 mm 3/16 – 3/8 in.			
	Linear Motion Systems	MicroStage® (MS)	13	MS25: 50 x 25 MS33: 60 × 33			
Products providing thrust		Products providing both thrust an	d guidand	ce			

Products providing guidance

[.]

Unit of Metric	Measure Inch	Anti-backlash or Preload Feature	No or Low Maintenance Required	Noise Level	Product Cost Level	Stiffness Properties	Accuracy Properties	Corrosion Resistance Properties	Thrust Capacity Level	Guidance Capacity Level
•	•		•	***	***	*	*	***		-
•	•	•	•	***	**	*	**	***	*	-
•	•	•	•	***	**	*	**	***	**	-
•				*	**	*	***	*	***	-
	•			**	*	**	***	***	-	*
•				**	***	**	**	**	-	**
•	•	•		**	***	*	**	**	-	**
•		•		**	**	***	***	***	-	***
•	•		•	***	**	*	*	***	**	**
•		•	•	**	*	*	**	**	**	*

 [★] Good

 ★
 ★
 Better

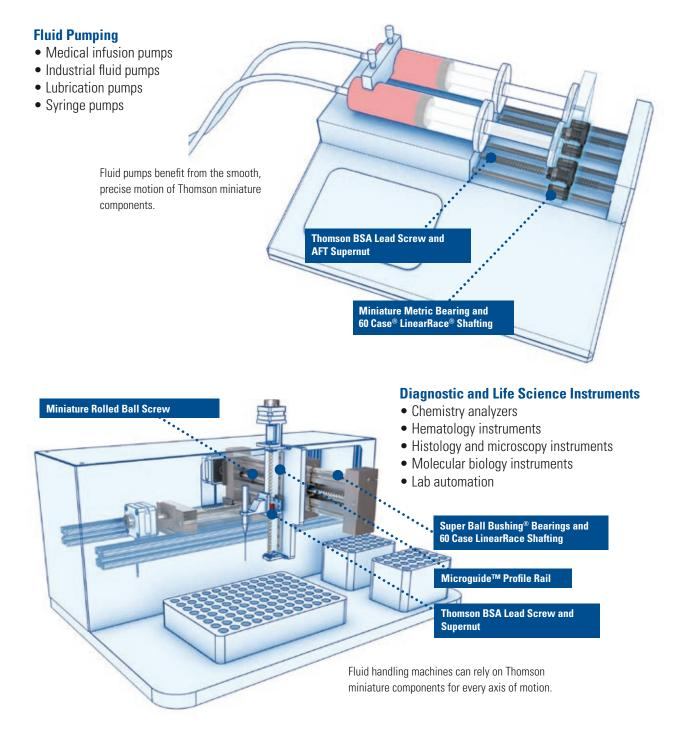
 ★
 ★
 Best

^{*}These are a small selection from our standard product ranges. More product ranges are available, and most products also come in additional sizes and versions. Thomson specializes in making customized products to meet your exact specifications. See page 14 for more information.



Applications

Miniature linear motion components are ideal for applications where precise movement of small loads is critical. In particular, they add value in instruments for medical diagnostics, test and measurement equipment, and engraving and printing, as well as a broad range of fluid pumping and pick-and-place applications.



Applications

Test and Measurement Equipment

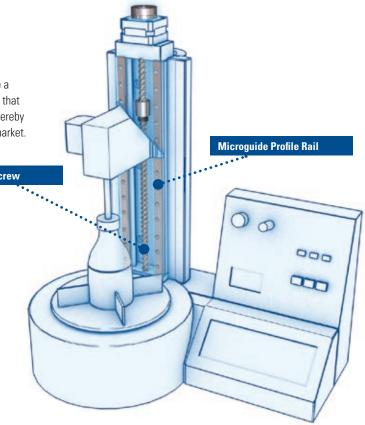
- Torque testers
- Load and pull testers

Cap tightening/inspection machines utilize a system of miniature Thomson components that have been engineered to work together, thereby reducing design time and overall time to market.

Miniature Rolled Ball Screw

Robotics and Pick & Place Equipment

- Engraving, scanning and printing machines
- Electronics manufacturing equipment
- Medical surgery manipulators/robots
- Manipulators for use in hazardous areas
- Camera inspection equipment






Glide Screw™

Thomson provides custom sizes, finishes and materials for engraving/printing machines to deliver an optimized solution.

Other Applications

- Portable installations (e.g. bedside scanner)
- Portable ventilators
- Dosage equipment
- Electronics manufacturing equipment
- Inspection, scanning and printing equipment
- · Packaging and dispensing equipment
- Aerospace and defense applications
- Vending machines





Lead Screws

Thomson BSA Lead Screw and Supernut (MTS, AFT and XC)



Main Features

Thomson BSA Lead Screw

- Lead accuracy up to 0.003 in./ft. (75 μm/300 mm)
- Highly customizable solutions for OEM applications
- Precision screw machining
- Optional materials and coatings available

Supernut MTS

- Excellent lubricity and dimensional stability
- Cost-effective manufacturing, including integral flange

Supernut AFT

- Designed for light load applications
- · Offers smooth movement and low drag torque
- Anti-backlash adjusts for wear for the life of the nut

Supernut XC

- Utilizes Thomson BSA patented ActiveCAM technology
- Offers low drag torque and high axial stiffness
- Anti-backlash ensures consistent performance and repeatability

Microsite: www.thomsonlinear.com/mini

Visit our microsite for more information on our miniature products offering.

Website: www.thomsonlinear.com

Visit the lead screw section on our website to see our complete range of lead screws and find useful resources such as:

- Product selector
- Linear Motioneering sizing and selection software
- CAD models
- Webinars
- Literature and technical articles

Performance Specifications					
Product Line	Supernut				
Model		MTS	AFT	XC	
Screw diameter range metric version inch version	[mm] [in.]	6 – 20 3/16 – 3/4	10 3/8 – 1/2	6 – 24 3/16 – 1	
Lead range metric version inch version	[mm] [in.]	1 – 50 0.031 – 2.000	2 - 20 0.050 - 1.200	1 – 50 0.050 – 2.000	
Backlash	[mm]	< 0.254	0	0	
Axial design load, maximum	[N]	1225	110	1560	
Accuracy, standard rolled (precision rolled)	[µm/300 mm]		250 (75)		
Maintenance		Designed	to minimize preventative ma	intenance	

Ball Screws

Miniature Metric Rolled Ball Screws



Main Features

- Design maximizes load capacity
- Quiet and smooth performance
- Flexible ball nut mounting configurations and rapid prototyping
- Exceeds 100% more capacity than competition in most sizes
- Higher load capacity equates to longer life
- Precision rolled screws to T7 accuracy class

Microsite: www.thomsonlinear.com/mini

Visit our microsite for more information on our miniature products offering.

Website: www.thomsonlinear.com

Visit the ball screw section on our website to see our complete range of ball screws and find useful resources such as:

- Product selector
- Linear Motioneering sizing and selection software
- CAD models
- Webinars
- Literature and technical articles

Performance Specifications							
Product Line							
Screw diameter, nominal	[mm]	10	10	10	12		
Lead	[mm]	2	3	10	2		
Nut size (diameter × length)	[mm]	ø 19.5×22	ø21×29	ø 23 × 35	ø 20 × 40		
Dynamic load capacity (1)	[kN]	2.0	4.8	2.9	6.8		
Static load capacity	[kN]	3.4	8.6	5.2	13.1		
Length of screw, maximum	[mm]		18	00			
Axial backlash, maximum	[mm]	0.05					
Material Carbon Steel							
Maintenance		High load density ensures maximum life					

⁽¹⁾ L10 life is based on one million revolutions.



Linear Bearings

60 Case® LinearRace® Shafting and Linear Bearings (INST, MM and SP)



Main Features

60 Case LinearRace Shafting

- Manufactured to the highest quality standards
- Different materials, surface treatments and special machining available

Miniature Instrument Bearing (INST)

- · High accuracy and responsiveness
- For smaller loads

Miniature Metric Bearing (MM)

- · Light and compact
- Up to 27 times longer life than conventional linear bearings

Super Ball Bushing® Bearing (SP)

- · Low cost, easy to install and long life
- Industry standard for self-aligning linear bearings

Microsite: www.thomsonlinear.com/mini

Visit our microsite for more information on our miniature products offering.

Website: www.thomsonlinear.com

Visit the linear bearings and guides section on our website to see our complete range of linear bearings and guides and find useful resources such as:

- Product selector
- Linear Motioneering sizing and selection software
- CAD models
- Webinars
- Literature and technical articles

Performance Specifications					
Product Line		Miniature Instrument (INST)	Miniature Metric (MM)	Super Ball I	Bushing (SP)
Unit of measure version		Inch	Metric	Metric	Inch
Shafting size range metric version inch version	[mm] [in.]	- 1/8 — 1/4	3 – 12	12 – 40 -	- 1/2 – 1-1/2
Dynamic bearing load, maximum metric version inch version	[N] [lbf]	84	650	14700 -	- 3000
Linear speed, maximum	[m/s]		3		
Friction coefficient			0.001 - 0.004		
Bearing material (standard configuration)		440 stainless steel	Carbon ste	el and delrin	
Maintenance			Light lubrication		

Profile Rail Guides

Microguide™ (TSR)



Main Features

- · Low profile
- Comes in two profile styles standard and wide
- Available in two accuracy classes H and P
- Quiet and smooth operation
- Low weight
- Industry standard, drop-in replacement
- High moment load capacity
- Two-track, gothic-arch ball groove geometry enables single rail application

Microsite: www.thomsonlinear.com/mini

Visit our microsite for more information on our miniature products offering.

Website: www.thomsonlinear.com

Visit the profile rail bearings section on our website to see our complete range of linear bearings and guides and find useful resources such as:

- Product selector
- Linear Motioneering sizing and selection software
- CAD models
- Webinars
- · Literature and technical articles

Performance Specifications										
Product Line						Microguide)			
Model		TSR5Z	TSR7Z	TSR7ZW	TSR9Z	TSR9ZW	TSR12Z	TSR12ZW	TSR15Z	TSR15ZW
Size of carriage and rail (width × height)	[mm]	6×12	8×17	9×25	10×20	12×30	13×27	14×40	16×32	16×60
Rail length, minimum/maximum	[mm]	40/160	40/1000	50/1010	55/1015	50/1010	70/1020	70/1030	150/1030	110/1030
Dynamic load, maximum	[N]	336	924	1370	1544	2450	2780	4020	4410	6660
Linear speed, maximum	[m/s]					3				
Acceleration, maximum	[m/s ²]					50				
Accuracy	[± mm]	m] up to 0.01								
Material	[kg/m]	440 stainless steel								
Maintenance		Little or no lubrication								



Glide Screws

Glide Screw™ (GS)



Main Features

- Lead screw and linear bearing combined
- Patented design
- Aligned from factory
- Side load and moment load capable
- Integrated lubrication block no maintenance requried
- Smooth and quiet motion
- Cylindrical or flanged nuts available
- Versions for high temperature, clean room and food grade applications available

Microsite: www.thomsonlinear.com/mini

Visit our microsite for more information on our miniature products offering.

Website: www.thomsonlinear.com

Visit the Glide Screw section on our website to see our complete range of glide screws and find useful resources such as:

- Product selector
- CAD models
- Webinars
- · Literature and technical articles

Performance Specifications									
Product Line		Glide Screw							
Model		GS4	GS6	GS10	GS18	GS25	GS37		
Screw diameter metric version inch version	[mm] [in.]	4 -	6	10	- 0.188	- 0.250	- 0.375		
Screw lead metric version inch version	[mm] [in.]	1, 4, 8	1, 6, 12	2, 6, 12	- 0.05, 0.125	- 0.05, 0.5, 0.75	- 0.063, 0.5, 1		
Screw length, maximum metric version inch version	[mm] [in.]	150 -	250 -	450 -	- 6	- 10	- 18		
Axial load, maximum metric version inch version	[N] [lbs]	89.0	133.4 -	311.4	- 30	- 45	- 70		
Moment load, maximum metric version inch version	[Nm] [in-lbs]	2.3	5.4 -	15.5 -	- 20.5	- 47.5	- 137.5		
Maintenance				Maintena	ance free				

Linear Motion Systems

MicroStage® (MS25 and MS33)



Main Features

- Ultra compact
- Low cost
- Low weight
- High accuracy and repeatability
- Smooth motion
- Corrosion-resistant options available
- RediMount[™] motor mounting kit included

Microsite: www.thomsonlinear.com/mini

Visit our microsite for more information on our miniature products offering.

Website: www.thomsonlinear.com

Visit the linear motion systems section on our website to see our complete range of linear motion systems and find useful resources such as:

- Product selector
- Linear Motioneering sizing and selection software
- CAD models
- Webinars
- · Literature and technical articles


Performance Specifications						
Product Line		MicroStage				
Model		MS25	MS33			
Profile size (width × height)	[mm]	50 × 25	60 × 33			
Dynamic carriage load, maximum	[N]	100	150			
Stroke length, maximum	[mm]	705.5	704			
Linear speed, maximum	[m/s]	0.85	1.02			
Accuracy	[± mm]	0.18	3 / 300			
Repeatability	[± mm]	0.005				
Type of screw		Lead screw				
Maintenance Lubrication of screws and guides						



Customization

Applications often have unique challenges that cannot always be solved by an off-the-shelf solution. Thomson specializes in providing custom-engineered solutions quickly and cost effectively to address these requirements.

Thomson has proven that custom designs can offer optimum performance at a low overall cost. 3D CAD design, rapid prototyping and flexible manufacturing have made customization a faster process. Once the product is ready and approved, it will be manufactured and shipped as quickly as a standard product.



A selection of custom lead screw nuts

Selection of Customization Possibilities					
Type of customization	Examples				
Custom materials	 Stainless steel bearings or an aluminium/plastic housing Nuts or bushings made in a special metal, plastic, composite or ceramic material Replacement of hardware to meet demands in special environments 				
Custom surface treatment	 Paint of different quality and/or color Thicker anodization on aluminum parts Specially coated screws or sliding surfaces (PTFE, chrome, black oxide, etc.) 				
Custom size or geometry	 Non-standard stroke lengths Custom end machining or motor/mounting interfaces Special nut, carriage or flange designs 				
Custom assemblies	 Product shipped with mounting brackets, gearboxes and/or motors mounted Product shipped in parts or sub-assemblies for the customer to assemble Product shipped mounted to the customer's equipment 				
Custom services	 Special lubrication Special stocking or transportation program Training of engineers, maintenance or other personnel Special service, repair and/or maintenance program Special packaging, testing, certification or quality control procedures Engineering evaluation 				
New designs	 Change or combine one or several products into a new product Clean sheet designs 				

EUROPE

United Kingdom

Thomson Office 9, The Barns Caddsdown Business Park Bideford, Devon, EX39 3BT Phone: +44 1271 334 500

E-mail: sales.uk@thomsonlinear.com

Germany

Thomson Nürtinger Straße 70 72649 Wolfschlugen Phone: +49 7022 504 403 Fax: +49 7022 504 405

E-mail: sales.germany@thomsonlinear.com

France

Thomson

Phone: +33 243 50 03 30 Fax: +33 243 50 03 39

E-mail: sales.france@thomsonlinear.com

Italy

Thomson

Via per Cinisello 95/97 20834 Nova Milanese (MB) Phone: +39 0362 366406 Fax: +39 0362 276790

E-mail: sales.italy@thomsonlinear.com

Spain

Thomson

E-mail: sales.esm@thomsonlinear.com

Sweden

Thomson Estridsväg 10 29109 Kristianstad Phone: +46 44 24 67 00 Fax: +46 44 24 40 85

E-mail: sales.scandinavia@thomsonlinear.com

SOUTH AMERICA

Brasil

Thomson

Av. João Paulo Ablas, 2970 Jardim da Glória - Cotia SP - CEP: 06711-250

Phone: +55 11 4615 6300

E-mail: sales.brasil@thomsonlinear.com

USA, CANADA and MEXICO

Thomson

203A West Rock Road Radford, VA 24141, USA Phone: +1 540 633 3549 Fax: 1 540 633 0294

E-mail: thomson@thomsonlinear.com Literature: literature.thomsonlinear.com

ASIA

Asia Pacific

Thomson

E-mail: sales.apac@thomsonlinear.com

China

Thomson

Rm 805, Scitech Tower 22 Jianguomen Wai Street

Beijing 100004

Phone: +86 400 606 1805 Fax: +86 10 6515 0263

E-mail: sales.china@thomsonlinear.com

India

Thomson c/o Portescap India Pvt Ltd 1 E, first floor, Arena House Road no 12, Marol Industrial Area, Andheri (E), Mumbai 400093 India E-mail: sales.india@thomsonlinear.com

Japan

. Thomson

Minami-Kaneden 2-12-23, Suita

Osaka 564-0044 Japan Phone: +81 6 6386 8001 Fax: +81 6 6386 5022 E-mail: csjapan@scgap.com

3.1

South Korea

Thomson

3033 ASEM Tower (Samsung-dong)

517 Yeongdong-daero

Gangnam-gu, Seoul, South Korea (06164)

Phone: + 82 2 6001 3223 & 3244 E-mail: sales.korea@thomsonlinear.com

